

FAMILY OWNED& OPERATED SING = 2004

www.avacabinetrv.com

about us

AVA Cabinetry recognizes that not all of our customers and their projects are the same. For this reason, we have launched several purchasing programs. Whether you are remodeling an apartment, adding our cabinetry to your own showroom, or remodeling your personal kitchen, we want to service your specific project's needs and give you the best pricing available. We have many options because when you purchase from us, you are purchasing factory direct!

AVA Cabinetry is also looking to form relationships with local professionals and businesses to grow and improve our services to customers. There are many opportunities available with us: From referring customers or helping them through the purchasing process, to assisting them with measuring, assembly, and installation. We may also be interested in joint marketing and recommending your business on our website. Feel free to email dealers@avacabinetry.com to receive more information about these opportunities.

contents

Company Information	04.05	Single Series	
company mormation	04-05	-Key Largo White	
Cabinet Features	06-09	-Colorado White Shaker	
-Lumber Quality		-Carolina Hickory	
-Finish	07	-Carolina Hickory -Summit Shaker	
	07	-Summit Snaker	1
-Corner Support	07		
-Assembly Method	08	Shaker Series	1
-Inside Finish	08	-White Shaker Elite	1
-Soft Close Hinge	09	-Grey Shaker Elite	1
-Soft Close Glides	09	-Navy Blue Shaker	1
-Life Time Warranty	09	-Shaker Espresso	1
		-Shaker Cinnamon	1
Wall Cabinet Specifications	14-16	York Series	1
		-York Driftwood Grey	1
Base Cabinet Specifications	16-17	-York Linen	1
Dase Cabillet Specifications	10-17	-York Chocolate	1
Tall Cabinet Specifications	17	-York Saddle	1
Tall Cabinet Specifications	17		
Accessory Cabinat	10 10	Charleston Series	1
Accessory Cabinet	18-19	-Charleston Linen	1
Specifications		-Charleston Saddle	1
		-Charleston Cherry	1
Trim Specifications	19-20	-Charleston Toffee	1
Vanity Cabinet Specifications	20-21		
vality capillet specifications	20-21	Madison Series	1
Vent llead Creations		-Madison Linen	1
Vent Hood Specifications	21-23	-Madison Chocolate	1
		-Madison Toffee	1
Cabinet Insert Specifications	23-24		
		Bristol Series	1
Floating Shelf Specifications	24	-Bristol Linen	1
		-Bristol Antique	1

-Bristol Chocolate



1. Why buy from us?

We offer FREE door samples, FREE no obligation quotes, and FREE professional design services! With AVA Cabinetry, you'll receive excellent customer service before, during and after your order has been placed. We also offer a lowest price guarantee!

2. Where are you located?

Even though AVA Cabinetry is primarily online based, we have showroom locations that are open to the public in Adrian, MI, Kennesaw, GA, Largo, FL, and Murfreesboro, TN. We will be opening additional warehouses as well, so contact us to inquire about locations near you!

3. Are the cabinets shipped assembled?

Our cabinets are shipped Ready-to-Assemble (RTA). AVA Cabinetry also offers an assembly option for all orders. Contact us for more information regarding assembled cabinets.

4. Can I receive help designing my kitchen or bathroom?

Yes! We offer FREE professional design services. Please visit the 3D design tool on our website to be paired with one of our design specialists.

5. How do I place an order with you?

You may place an order yourself online at lilyanncabinets.com. Or, you can contact us at 800-551-1438 to speak with a designer/sales representative for direct assistance with ordering.

When/How will my order ship?

• All large orders will be shipped via LTA freight services. All small orders will be shipped via UPS or FedEx.

• All in-stock orders will follow a standard lead time of up to 14 business days, plus freight transit time. This lead time may be extended in the event of any revisions to the original order.

• Once your Order leaves our warehouse, you'll receive an email containing tracking information. The freight company will call 24 hrs in advance to schedule your delivery appointment. We recommend the buyer does not schedule installation until product is received.



AVA Cabinetry is one of the leading factory direct distributors of kitchen and bathroom cabinetry in the industry today. We have been selling our kitchen cabinets and bathroom vanities nationwide to customers since 2004, shipping out hundreds of projects a month, coast to coast. AVA Cabinetry is your one stop shop for all things cabinetry. With over 15 distinct finishes of cabinets to choose from, you're sure to find the unique look to suit your upcoming project.

Our goal as a company is to bring you a high quality product without the hefty price tag. Ready-to-Assemble (RTA) Cabinets will save you thousands of dollars, even in comparison to the big box stores. We offer our customers FREE samples, quotes, and professional layout design. AVA Cabinetry recognizes that not all of our customers and their projects are the same.

For this reason, we have launched several purchasing programs. Whether you are remodeling an apartment, adding our cabinetry to your own showroom, or remodeling your personal kitchen, we want to service you specific to your project needs and give you the best pricing available. We have many options because when you purchase from us, you are purchasing factory direct!



lumber quality

We believe quality cabinets begin with quality materials. We proudly source top-grade lumber for dependable quality assurance and long lasting beauty.



assembly method

Our dovetail cabinet construction process uniquely interlocks all components ensuring a strong cabinet that can stand the test of time. We also offer a metal clip assembly method that is standard to the RTA cabinet industry.



finish

To top off our solid wood cabinets, we apply an extensive 7- step finishing process to ensure their beauty lasts a lifetime. The doors and face-frames are hand finished with expert precision to create a smooth, premium quality finish.



corner support

To ensure the highest structural integrity of our cabinets, we use wood and metal corner supports. These structural elements help to maintain squareness throughout the installation process and the lifetime of the cabinet.



soft-close

Our premium 6-way adjustable soft-closing hinges are included with most of AVA's cabinet styles. These compact soft-closing hinges ensure your cabinet doors shut smoothly and quietly, eliminating harsh slamming and preserving the integrity of the cabinet.



soft close glides

An enhanced feature included with most of AVA Cabinetry is our premium drawer glides that soft-close with a small push. The full extension drawer glides also allow you to maximize storage and access the full depth of the drawer.

and more

Our solid wood drawer boxes are deeper than most competitors', which allows you to fit 25% more storage.

The latest in joint technology, our five-piece door and drawer construction assures less likely splitting of the joints.

Fully engineered door and drawer heads minimize expansion and contraction, reducing the risk of cracks in the finish.

Lily Ann Cabinets offers several different hand applied glaze color options.

We use a special clear plastic shelf clip to make sure your shelves snap in place and will not fall out. All of our shelves are also adjustable height so you can find the size you need.

Our cabinet box is made up of 1/2" 7-ply plywood on both sides, bottom and back panels.

All components lock together using our sliding dovetail design to ensure a strong, sturdy cabinet once assembled.

added value

Simple Modifications - We can increase or decrease the depth of any cabinet to any size, so you can create the perfect cabinet solution to suit your home.

Diverse Spec Book - AVA Cabinetry offers semi-custom sizing, a multitude of existing size offerings and a complete range of building products to suit every renovation project, regardless of size or price.

Expedited Shipping - With our national truck fleet of experienced drivers, we are able to provide quick nationwide shipping to all AVA Cabinetry customers. Depending on shipping location, some cabinet orders are shipped in as little as 1 week.

Experienced Staff - From our professional 3D designers to our dedicated sales team, AVA Cabinetry employees demonstrate exceptional product knowledge and are committed to providing an outstanding customer service experience.

lifetime warranty



At AVA Cabinetry, we stand behind our products. In the rare event of a defective cabinet, our products are backed by a Lifetime Warranty. We will stop at nothing to ensure your experience is positive from purchase to installation. For more information on our Lifetime Warranty, please visit www.avacabinetry.com/warranty



KEY LARGO WHITE

Door Style: Full Overlay, Raised Panel (Full Engineered Door) Box Construction: 1/2" Solid Plywood (Birch/Poplar) Drawer Glide: Full Extension, Soft Close Under-Mount Drawer: 5-Piece, Full Engineered Drawer Head (Matches Door) Drawer Construction: 5/8" Solid Wood, Dovetail Construction Hinge: Soft Close Adjustable Interior Finish: Natural UV Coated Cabinet Exterior: Matching Door Finish Assembly Method: Metal Clip





COLORADO WHITE SHAKER

Door Style: Full Overlay, Flat Panel (Full Engineered Door) Box Construction: 1/2" Solid Plywood (Birch/Poplar) Drawer Glide: Full Extension, Soft Close Under-Mount Drawer Head: 5-Piece, Full Engineered Drawer Head (Matches Door) Drawer Construction: 5/8" Solid Wood, Dovetail Construction Hinge: Soft Close Adjustable Cabinet Interior: Natural UV Coated Cabinet Exterior: Matching Door Finish Assembly Method: Dovetail

SUMMIT SHAKER WHITE

Door Style: Partial Overlay, Flat Panel (Full Engineered Door) Box Construction: 1/2" Solid Plywood (Birch/Poplar) Drawer Glide: 3/4 Extension, Steel Epoxy Under-Mount Drawer: 5-Piece, Full Engineered Drawer Head (Matches Door) Drawer Construction: 5/8" Solid Wood, Dovetail Construction Hinge: Soft Close Adjustable Interior Finish: Natural Laminate Cabinet Exterior: White Laminate Assembly Method: Metal Clip





Door Style: Full Overlay, Flat Panel (Full Engineered Door) Hinge: Soft Close Adjustable Box Construction: 1/2" Solid Plywood (Birch/Poplar) Drawer Glide: Full Extension, Soft Close Under-Mount

Cabinet Interior: Natural UV Coated Cabinet Exterior: Matching Door Finish Drawer Head: 5-Piece, Full Engineered Drawer Head (Matches Door) Drawer Construction: 5/8" Solid Wood, Dovetail Construction Assembly Method: Dovetail





Door Style: Full Overlay, Flat Panel with Glaze (Engineered Center Panel) Box Construction: 1/2" Solid Plywood (Birch/Poplar) Drawer Glide: Full Extension. Soft Close Under-Mount

Hinge: Soft Close Adjustable Cabinet Interior: Natural UV Coated Cabinet Exterior: Matching Door Finish Assembly Method: Dovetail

Drawer Head: 5-Piece, Engineered Center Panel (Matches Door) Drawer Construction: 5/8" Solid Wood, Dovetail Construction





Door Style: Solid Wood Full Overlay, Raised Panel with Glazing **Box Construction:** 1/2" Solid Plywood (Birch/Poplar) **Drawer Glide:** Full Extension, Soft Close Under-Mount Hinge: Soft Close Adjustable Cabinet Interior: Natural UV Coated Cabinet Exterior: Matching Door Finish Drawer Head: Solid Wood, 5-Piece (Matches Door) Drawer Construction: 5/8" Solid Wood, Dovetail Construction Assembly Method: Dovetail





Door Style: Full Overlay, Raised Panel with Glazing (Engineered Center Panel) Box Construction: 1/2" Solid Plywood (Birch/Poplar) Drawer Glide: Side-Mount Epoxy Hinge: 6-way Adjustable, Concealed Cup Hinge Cabinet Interior: Natural UV Coated Cabinet Exterior: Matching Door Finish Drawer Head: 5-Piece, Engineered Center Panel (Matches Door) Drawer Construction: 5/8" Solid Wood, Dovetail Construction Assembly Method: Metal Clip





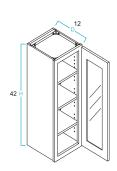


Door Style: Solid Wood Full Overlay, Raised Panel with Glazing Box Construction: 1/2" Solid Plywood (Birch/Poplar) Drawer Glide: Full Extension, Soft Close Under-Mount Hinge: Soft Close Adjustable Cabinet Interior: Natural UV Coated Cabinet Exterior: Matching Door Finish Drawer Head: Solid Wood, 5-Piece (Matches Door) Drawer Construction: 5/8" Solid Wood, Dovetail Construction Assembly Method: Dovetail





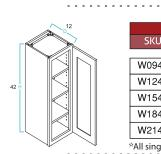




	High Single Glass Door Wall Cabinets										
	SKU	Ca	binet B	ох	Cab	inet Do	oors				
		W	Н	D	W	Н	D				
WM1	542GDFI	15	42	12	14 1/2	41	7/8				
WM1	842GDFI	18	42	12	17 1/2	41	7/8				

*All single door cabinets may be left or right swing. Finished interior, glass included. Mullion bars on Charleston Series only. (excluding Charleston Antique White and Charleston Linen)

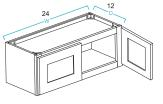
.



30-36-43

	High Single Door Wall Cabinets											
SKU	Ca	binet B	ох	Cabinet Doors								
	W	Н	D	W	Н	D						
W0942	9	42	12	8 1/2	41	7/8						
W1242	12	42	12	11 1/2	41	7/8						
W1542	15	42	12	14 1/2	41	7/8						
W1842	18	42	12	17 1/2	41	7/8						
W2142	21	42	12	20 1/2	41	7/8						
*All single d	oor cab	inets ma	ay be le	ft or righ	it swing							

12



12

30-36

24" Wide Double Door Bridge Wall Cabinets SKU Cabinet Box **Cabinet Doors** 7/8 W2415 24 15 12 11 3/4 14 W2418 24 18 12 11 3/4 17 7/8 11 3/4 W2424 24 24 12 23 7/8

*24" tall cabinets have one shelf.

:	30/33/36'	'Wide	Double	Door	Bridge V	Wall Ca	binets
	SKU	Ca	binet B	юх	Cab	inet D	oors
		W	Н	D	W	Н	D
\sim 12	W3012	30	12	12	14 5/8	11	7/8
30-33-36	W3015	30	15	12	14 5/8	14	7/8
30-33-36	W3018	30	18	12	14 5/8	17	7/8
	W3024	30	24	12	14 5/8	23	7/8
		W	H	D	W	H	D
	W3312	33	12	12	14 5/8	11	7/8
	W3315	33	15	12	14 5/8	14	7/8
	W3318	33	18	12	14 5/8	17	7/8
	W3324	33	24	12	14 5/8	23	7/8
*24" tall cabinets have one shelf.		W	Н	D	W	Н	D
	W3612	36	12	12	17 3/4	11	7/8
	W3615	36	15	12	17 3/4	14	7/8
	W3618	36	18	12	17 3/4	17	7/8
	W3624	36	24	12	17 3/4	23	7/8
	W3624	36	24	12	173/4	23	

igh Single Glass Door Wall Cabinets

D

Cabinet Doors

7/8

7/8

Cabinet Bo

All single door cabinets may be left or right swing.

15 30 12 14 1/229

18 30 12 17 1/2 29

15 36 12 14 1/2 35 7/8

18 36 12 17 1/2 35 7/8

Finished interior, glass included. Mullion bars on Charleston Series only. (excluding Charleston Antique White and

30/3

SKU

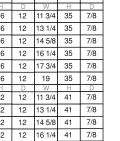
WM1530GDF

WM1830GDFI

WM1536GDFI

WM1836GDFI

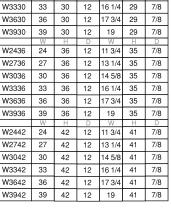
Charleston Linen)



Cabir

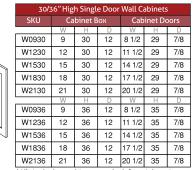
11 3/4 29 7/8

*39" only has center stile.





12



.

SKU

W2430

W2730

W3030

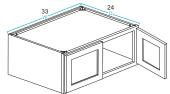
Ca

24 30

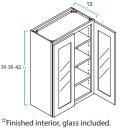
27 30 12 13 1/4 29 7/8

30 30 12 14 5/8 29 7/8

*All single door cabinets may be left or right swing.



	33" W	/ide Re	frigerat	tor Wal	l Cabin	ets				
2	SKU	Cabinet Box			Cab	oors				
		W	Н	D	W	Н	D			
	W331224	33	12	24	16 1/4	11	7/8			
	W331824	33	18	24	16 1/4	17	7/8			
\sim	W332424	33	24	24	16 1/4	23	7/8			
	*24" tall cabinets have one shelf.									



Mullion bars on Charleston Series

White and Charleston Linen)

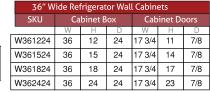
only. (excluding Charleston Antique

SKU	Ca	ibinet E	Зох	Cab	inet Do	oors
	W	Н	D	W	Н	D
W2430	24	30	12	11 3/4	29	7/8
W3030	30	30	12	14 5/8	29	7/8
W3630	36	30	12	17 3/4	29	7/8
	W	Н	D	W	Н	D
W2430	24	36	12	11 3/4	35	7/8
W3030	30	36	12	14 5/8	35	7/8
W3630	36	36	12	17 3/4	35	7/8
	W	Н	D	W	Н	D
W2430	24	42	12	11 3/4	41	7/8
W3030	30	42	12	14 5/8	41	7/8
W3630	36	42	12	17 3/4	41	7/8

0/36/42" High Double Glass Door Wall Cabinets

24" tall cabinets have one shelf.

- - - - - - - -

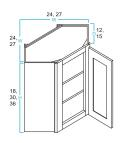


*24" tall cabinets have one shelf.

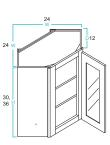


12/24" High Single Door Bridge Wall Cabinets										
SKU	Ca	binet B	ох	Cabinet Doors						
	W	W H D W H D								
W1812	18	12	12	17 1/2	11	7/8				
W2112	21	12	12	20 1/2	11	7/8				
W2124	21	24	12	20 1/2	23	7/8				
*All single o	loor cal	ninets c	an he le	oft or ria	ht swin					

www.avacabinetry.com



18 - 36" Diagonal Corner Wall Cabinets											
	SKU	Ca	binet B	вох	Cabinet Doors						
		W	Н	D	W	Н	D				
W	DC2418	24	18	12	15	17	7/8				
W	DC2430	24	30	12	15	29	7/8				
W	DC2436	24	36	12	15	35	7/8				
WE	DC273615	27	36	15	15	35	7/8				
	*All single door cabinets may be left or right swing. WDC2418 has no shelf.										



24, 27

24, 27

42

'12

12

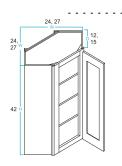
12

..... 34 1/2

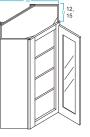
30 - 36" Diagonal Corner Glass Wall Cabinets										
	SKU	Ca	binet B	ох	Cab	inet Do	oors			
		W	Н	D	W	Н	D			
WMDC	2430GDFI	24	30	12	15	39	7/8			
WMDC	2436GDFI	24	36	12	15	35	7/8			

*All single door cabinets may be left or right swing. Finished interior, glass included. Mullion bars on Charleston Series only. (excluding Charleston Antique White and Charleston Linen)

.



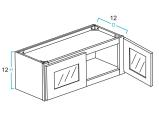
42" Diagonal Corner Wall Cabinets										
	SKU Cabinet Box Cabinet Doors									
		W	Н	D	W	Н	D			
W	DC2442	24	42	12	15	41	7/8			
WD	WDC274215 27 42 12 15 41 7/8									
*All	*All single door cabinets may be left or right swing.									



	42" [42" Diagonal Corner Glass Wall Cabinets								
	SKU	Cabinet Box			Cabinet Doors					
		W	Н	D	W	Н	D			
WMDC2442GDFI		24	30	12	15	39	7/8			
WMDC274215GDFI		24	36	12	15	35	7/8			

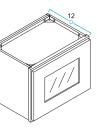
*All single door cabinets may be left or right swing. Finished interior, glass included. Mullion bars on Charleston Series only. (excluding Charleston Antique White and Charleston Linen)

.



	12" High Double Door Glass Wall Cabinet											
	SKU	Ca	binet B	юх	Cab	Cabinet Doors						
		W	Н	D	W	Н	D					
W2	412BGFI	24	12	12	11 3/4	11	7/8					
W2	712BGFI	27	12	12	13 3/4	11	7/8					
W3	012BGFI	30	12	12	14 1/4	11	7/8					
W3	312BGFI	33	12	12	16 1/4	11	7/8					
W3	612BGFI	36	12	12	17 3/4	11	7/8					

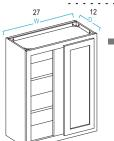
*Finished interior, glass included.

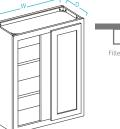


12" High Single Door Glass Wall Cabinet									
SKU	Ca	binet B	ох	Cabinet Doors					
	W	Н	D	W	Н	D			
212BGFI	12	12	12	11 1/2	11	7/8			
512BGFI	15	12	12	14 1/2	11	7/8			
812BGFI	18	12	12	17 1/2	11	7/8			
112BGFI	21	12	12	20 1/2	11	7/8			
		SKU Ca W 212BGFI 12 512BGFI 15 15 812BGFI 18 18	SKU Cabinet B W H 212BGFI 12 12 512BGFI 15 12 812BGFI 18 12	SKU Cabinet Box W H D 212BGFI 12 12 12 512BGFI 15 12 12 812BGFI 18 12 12	SKU Cabinet Box Cab W H D W 212BGFI 12 12 11 1/2 512BGFI 15 12 12 14 1/2 812BGFI 18 12 12 17 1/2	W H D W H 212BGFI 12 12 12 11/2 11 512BGFI 15 12 12 14 1/2 11 812BGFI 18 12 12 17 1/2 11			

*All single door cabinets may be left or right swing. Finished interior, glass included.

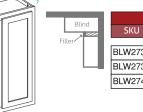
.



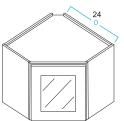


.

12



	Blind Corner Wall Cabinets									
SKU	Ca	binet B	ох	Cabinet Doors						
	W	Н	D	W	Н	D				
BLW2730	27	30	12	11 1/2	29	7/8				
BLW2736	27	36	12	11 1/2	35	7/8				
BLW2742	27	42	12	11 1/2	41	7/8				



12

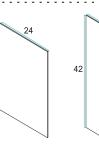
1	12" High Single Door Glass Corner Cabinet								
	SKU	Ca	binet B	юх	Cabinet Doors				
		W	Н	D	W	Н	D		
WDC2412BGFI		24	12	12	11	15	7/8		

*All single door cabinets may be left or right swing. Finished interior, glass included.

	High Angle Glass Wall Cabinets										
	SKU	Ca	binet B	ох	Cab	inet Do	oors				
		W	Н	D	W	Н	D				
WM	DAW1230	12	30	12	15 1/4	29	7/8				
WM	DAW1236	12	36	12	15 1/4	35	7/8				
WM	DAW1242	12	42	12	15 1/4	41	7/8				

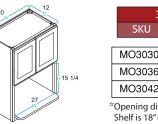
. - -

*All single door cabinets can be left or right swing.



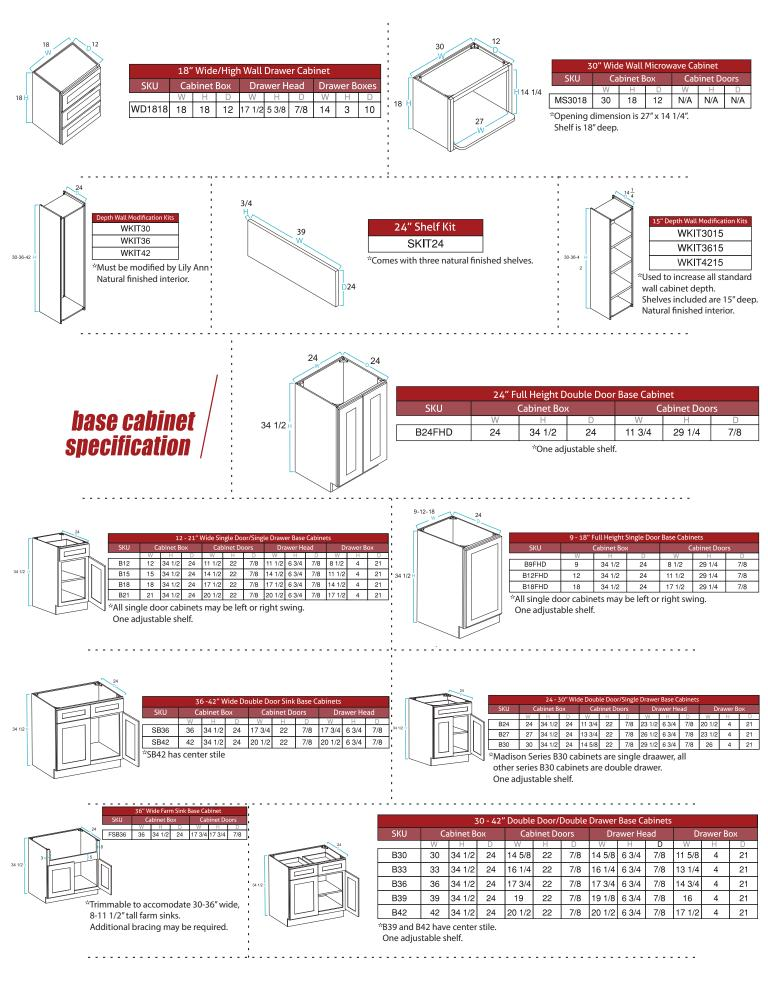
Base and Wall Skins								
SKU	Dimensions							
	W	Н	D					
BS24	24	34 1/2	1/4					
WS24	15	42	1/4					

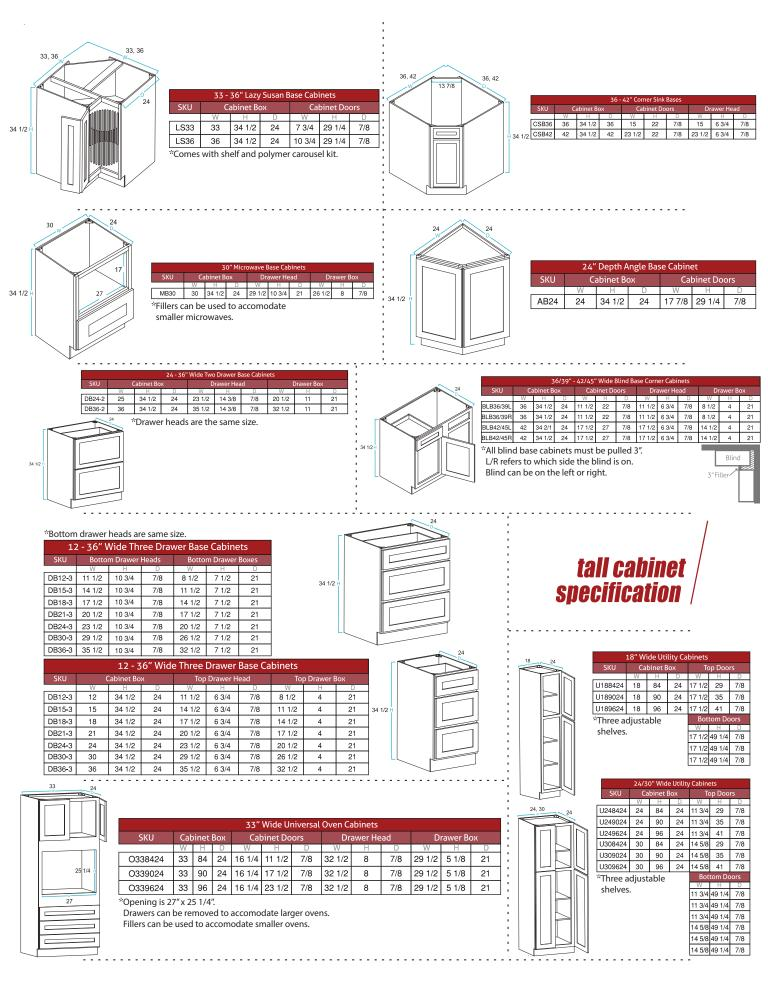
High Angle Wall Cabinets									
SKU	Ca	binet B	юх	Cabinet Doors					
	W	Н	D	W	Н	D			
AW1230	12	30	12	15 1/4	29	7/8			
AW1236	12	36	12	15 1/4	35	7/8			
AW1242	12	42	12	15 1/4	41	7/8			
*All single do	oor cabir	nets can	be left c	or right sv	wina.	-			



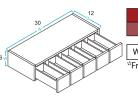
30	30" Wide Microwave Oven Cabinets										
SKU	Ca	binet B	ох	Cabinet Doors							
	W	Н	D	W	Н	D					
MO3030	30	30	12	14 5/8	10 1/2	7/8					
MO3036	30	36	12	14 5/8	16 1/2	7/8					
MO3042	30	42	12	14 5/8	22 1/2	7/8					
Opening dimension is 27" x 15 1/4". Shelf is 18" deep.											

www.avaca	binetry.com

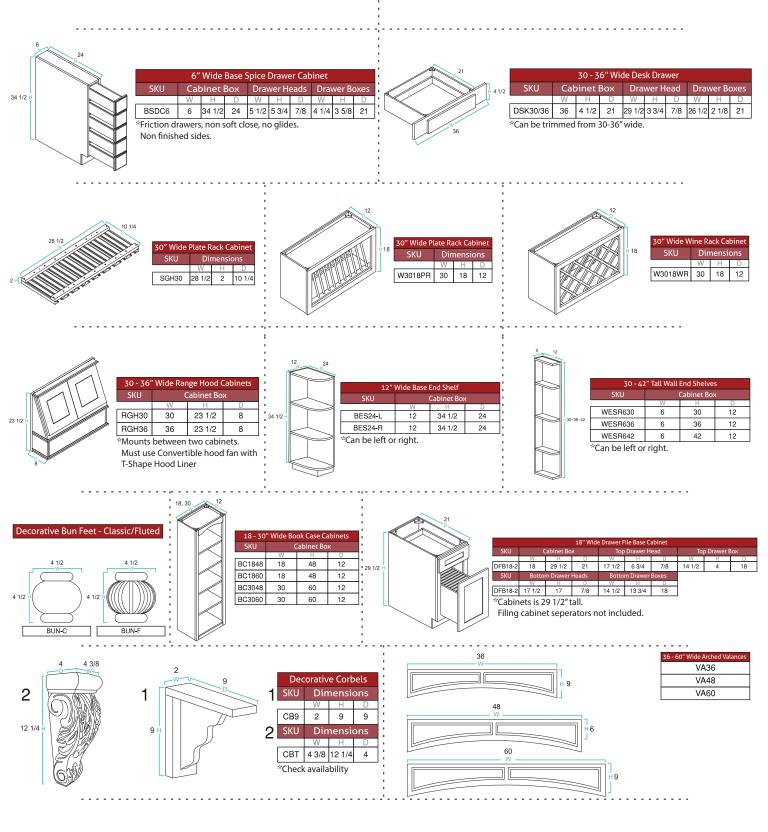


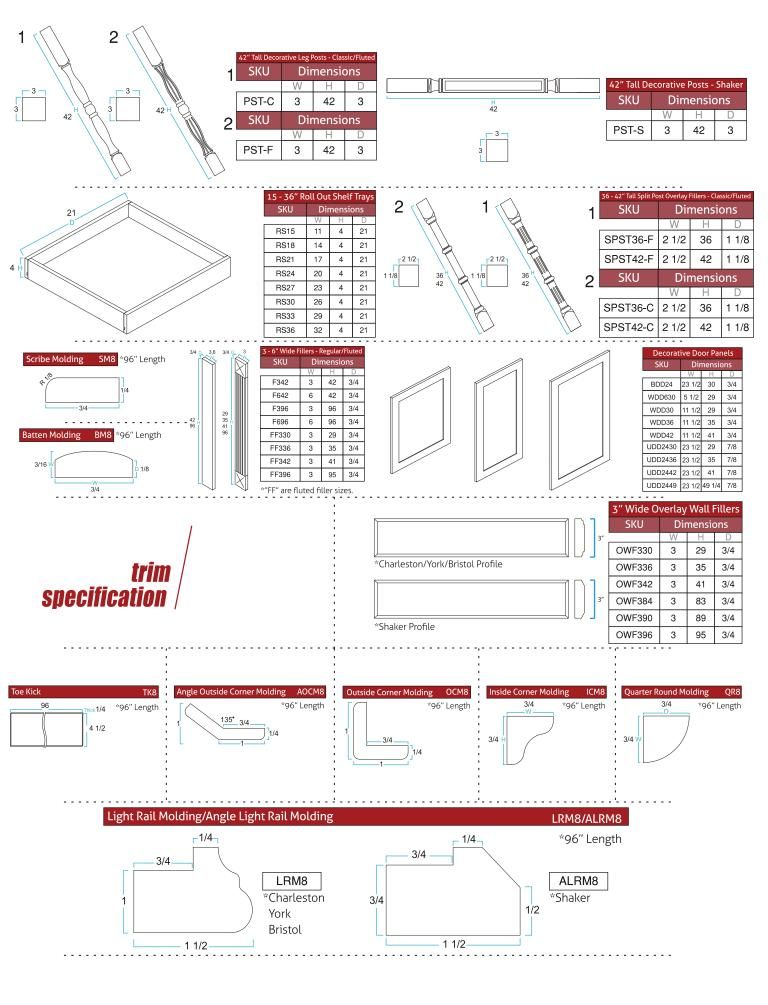


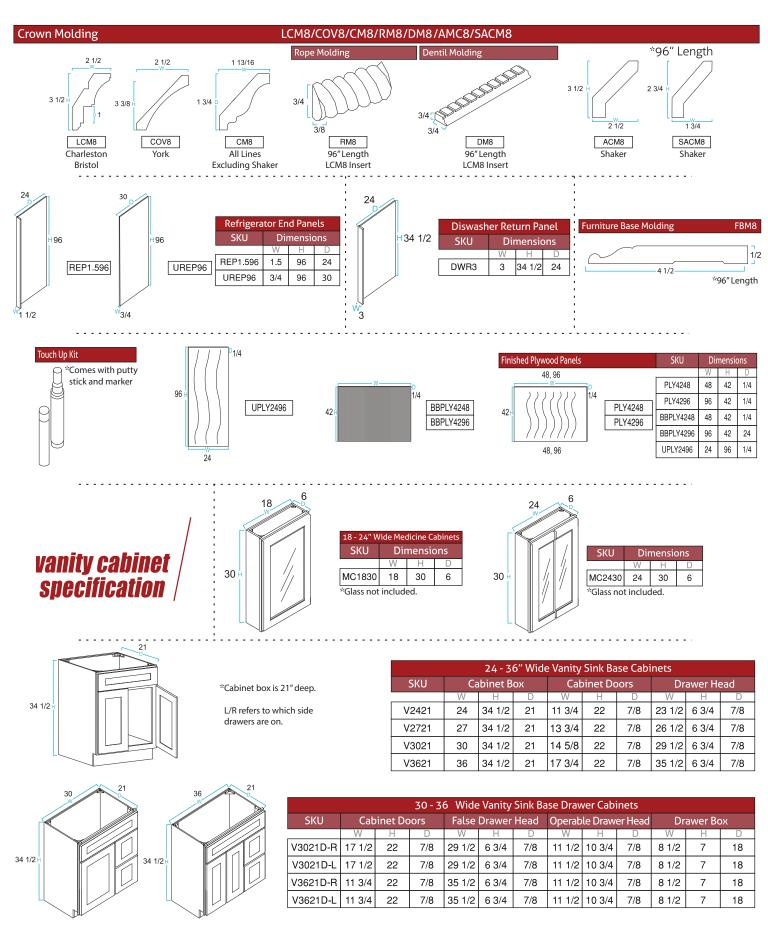


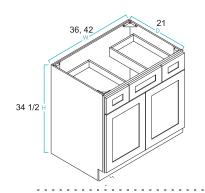


30" Wide Wall Spice Drawer Cabinet										
SKU	Cabinet Box			Drawer Heads			Drawer Boxes			
	W	Н	D	W	Н	D	W	Н	D	
WSD630	30	6	12	5 3/4	5 1/2	7/8	4 3/4	3 5/8	10	
*Friction dr	Friction drawers, non soft close, no glides.									



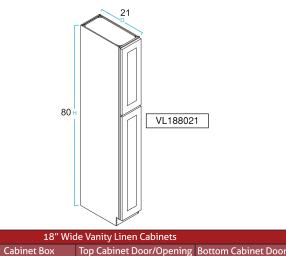




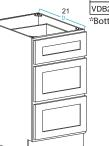


	36 - 42" Wide Vanity Base Cabinets											
SKU	U Cabinet Doors				False Drawer Head		Operable Drawer Head			Drawer Box		
	W	Н	D	W	Н	D	W	Н	D	W	H	D
VB3621	17 5/8	22	7/8	16 1/2	6 3/4	7/8	9	6 3/4	7/8	6	4	18
VB4221	20 1/2	22	7/8	20 1/2	6 3/4	7/8	10	6 3/4	7/8	7	4	18
*Cabinet box	Lic D1" do	<u></u>				•	•					

Cabinet box is 21" deep.



			12 - 24"	Wide Van	ity Drawe	r Bases					
SKU	(Cabinet Bc	ж	Тор	Drawer H	ead	То	Top Drawer Box			
	W	Н	D	W	Н	D	W	Н	D		
VDB12-3	12	34 1/2	21	11 1/2	6 3/4	7/8	8 1/2	4	18		
VDB15-3	15	34 1/2	21	14 1/2	6 3/4	7/8	11 1/2	4	18		
VDB18-3	18	34 1/2	21	17 1/2	6 3/4	7/8	14 1/2	4	18		
VDB24-3	24	34 1/2	21	23 1/2	6 3/4	7/8	20 1/2	4	18		
		SKU Bottom Drawer Heads Bottom Drawe				m Drawer	Boxes				
				W	Н	D	W	Н	D		
			VDB12-3	11 1/2	10 3/4	7/8	8 1/2	7 1/2	18		
			VDB15-3	14 1/2	10 3/4	7/8	11 1/2	7 1/2	18		
			VDB18-3	17 1/2	10 3/4	7/8	14 1/2	7 1/2	18		
	\sim	21	VDB24-3	23 1/2	10 3/4	7/8	20 1/2	7 1/2	18		



VDB24-3	23 1/2	10 3/4	7/8	20 1/2					
*Bottom	*Bottom drawer heads are the same size.								

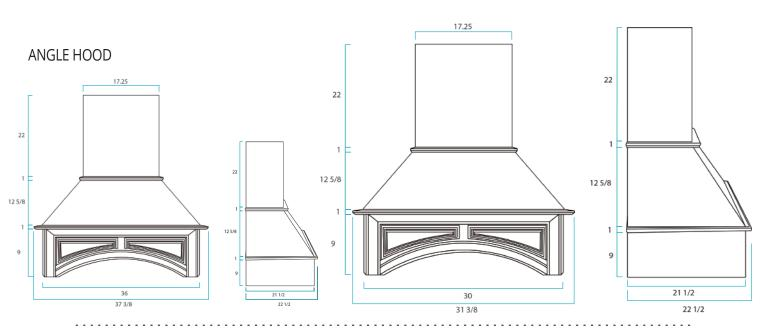
	W	H	D	W	H	D	W	Н	I
VL188021	18	96	21	17 1/2	28 3/4	7/8	17 1/2	45 1/4	I
				1					

vent hood specification	

ANGLE HOOD ARCH HOOD SKU Dimensions SKU Dimensions W Н W Н D OW OD D OW OD ANGLE HOOD 30" ARCH HOOD 30" 30 45 5/8 21 5/8 31 3/8 22 1/2 30 45 5/8 215/8 33 23 1/4 ANGLE HOOD 36" 36 45 5/8 21 5/8 ARCH HOOD 36" 215/8 37 3/8 22 1/2 36 45 5/8 39 23 1/4

- - - -

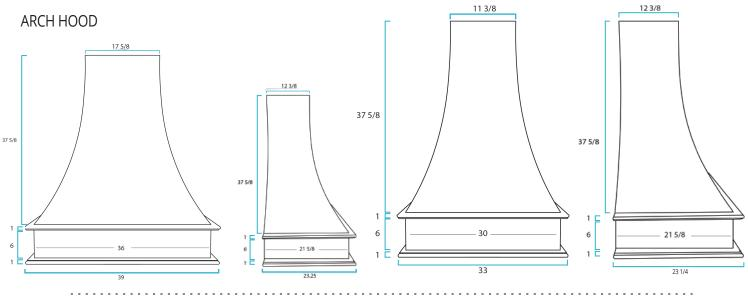
Only available in the folowing styles: Charleston Saddle - Charleston Linen - York Driftwood Grey - White Shaker Elite - Natural Unfinished



34 1/2

D 7/8

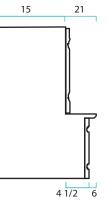
Only available in the folowing styles: Charleston Saddle - Charleston Linen - York Driftwood Grey - White Shaker Elite - Natural Unfinished

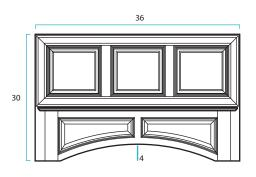


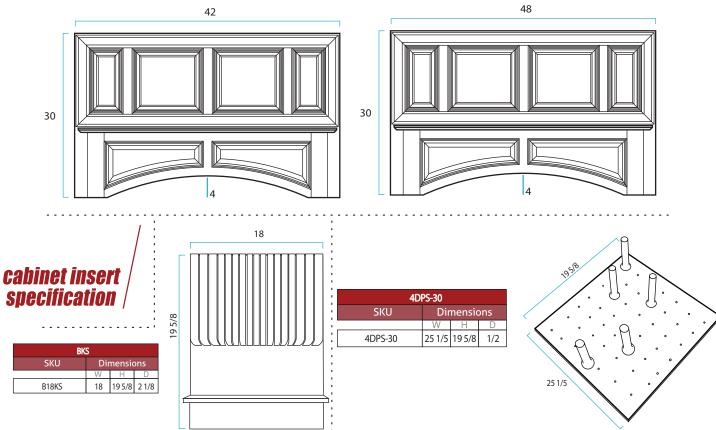
Only available in the folowing styles: Charleston Saddle - Charleston Linen - York Driftwood Grey - White Shaker Elite - Natural Unfinished

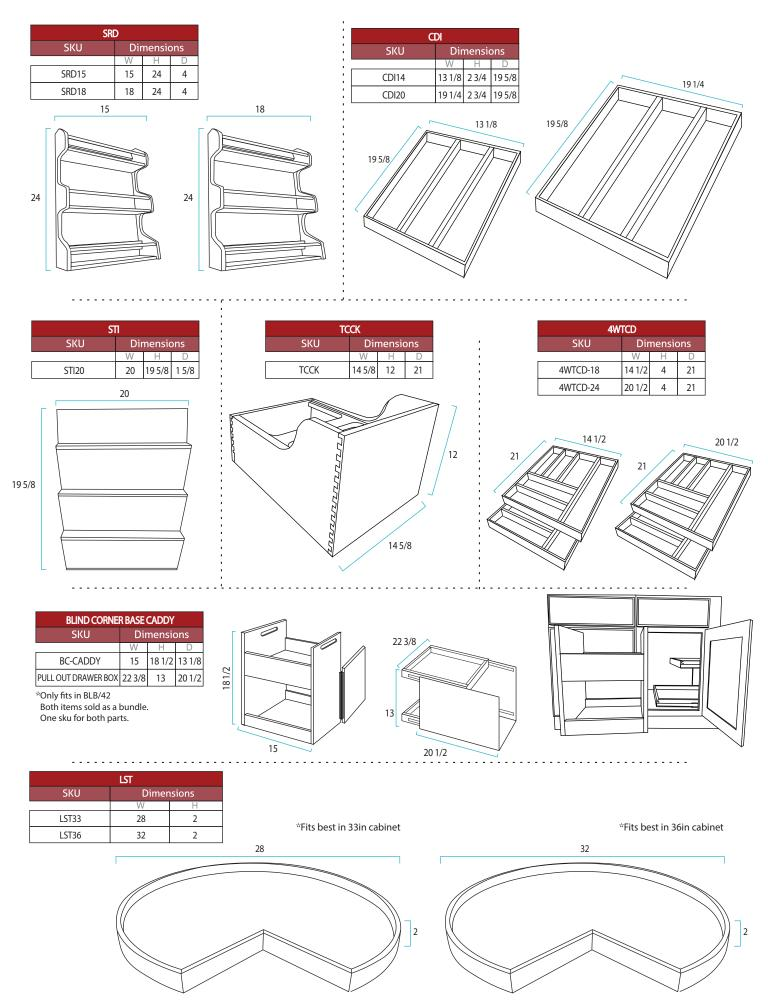
SQUAR	e hooi)		
SKU	Dimensions			
	W	Н	D	
SQUARE HOOD 30	30	30	21	
SQUARE HOOD 36	36	30	21	
SQUARE HOOD 42	42	30	21	30
SQUARE HOOD 48	48	30	21	

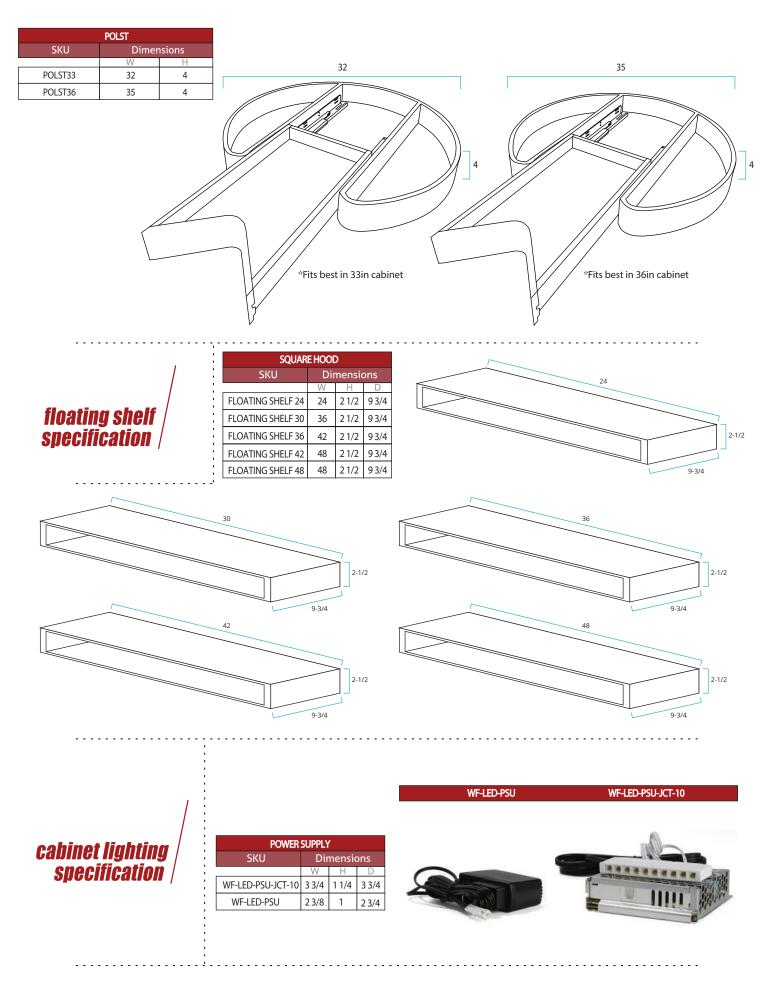
Only available in the folowing styles: Charleston Saddle Charleston Linen - York Driftwood Grey White Shaker Elite - Natural Unfinished











CABINET LIGHTING				
SKU	Dimensions			
	L			
WF-LT50020-5	5			
WF-LT50020-8	8			
WF-LT50020-11	11			
WF-LT50020-14	14			
WF-LT50020-17	17			
WF-LT50020-20	20			
WF-LT50020-23	23			
WF-LT50020-26	26			
WF-LT50020-29	29			
WF-LT50020-32	32			
WF-LT50020-35	35			
WF-LT0808-7	7			
WF-LT0808-25	25			
WF-LT0808-31	31			
WF-LT0808-37	37			

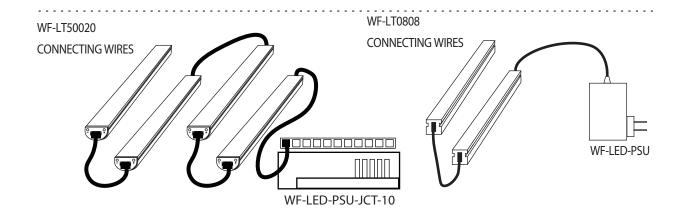
WF-LT50020	e following lengths
35 incl	h
32 inch. –	
29 inch	
26 inch	
23 inch.	
20 inch.	WF-LT0808
17 inch	WF-LT0808
14 inch.	7 inch
11 inch	25 inch
8 inch	31 inch.
5 inch.	32 inch

WIRES				
Dimensions				
L				
12				
40				
120				
60				
120				
60				
120				

WF-LT50020-ICC-12 WF-WF-LT0808-ICC-120 WF-

WF-LT50020-ICC-40 WF-LT50020-PC-60

WF-LT50020-ICC-120 WF-LT50020-PC-120 WF-LT0808-ICC-60









2075 W. Beecher Rd. Adrian, MI 49221 Call: 888-315-6180 Fax: 800-758-7731

www.avacabinetry.com dealers@avacabinetry.com





